Direction guide to Wang Gungwu Lecture Hall

Going from HKU MTR exit A and bus stop



1. After getting off from the bus, locate the footbridge and walk towards it



2. Avoid using the footbridge, take the elevators that are going up to FB(footbridge)




ONLY APPLICABLE FOR GUESTS WHO ARE TAKING BUS TO HKU



1. Head towards the west gate entrance



FOR ALL GUESTS WHO TAKE BUS OR MTR



2. Turn left after entering from Exit A2


3. Walk along the Upper University Street on the left towards Run Run Shaw Building





4. Fork right when the road divides.

5. Keep walking along the upper university street





6. Head toward this direction and you see find Run Run Shaw Building on your right.


7. Enter the building and take the elevator or stairs to 1/F.






8. Turn right after exiting the elevator and turn right again after leaving the building

9. Continue to walk toward this direction





10. Look to your left when you reach the covered area and find the "Graduate House" sign and take the stairs.

11. Follow the arrow and continue to take the stairs


If you don't feel comfortable taking the stairs please skip to page 10





12. Continue to take the stairs to get to Wang Gungwu Lecture Hall

13. Wang Gungwu Lecture Hall is on your right





8. Turn right after exiting the elevator and turn right again after leaving the building

9. Continue to walk toward this direction

This is the alternative way to get to Wang Gungwu Lecture Hall






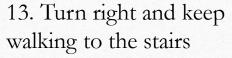
10. Turn right after exiting the elevator and turn right again after leaving the building

11. Continue to walk toward this direction and continue walking until you see an elevator






12. Reach to P3







14. Take the stairs to P4

15. You will see Wang Gungwu Lecture Hall on your left next to the entrance

